















NuCedar Shingles

13" & 18" ROUGHSAWN SHINGLES FANCY CUT ROUGHSAWN SHINGLES AVAILABLE IN 14 STANDARD COLORS OR CUSTOM PPG PAINT COLORS



NuCedar Vertical Siding

T&G CHANNEL RUSTIC | T&G SHIPLAP | BOARD & BATTEN | MODERN SHIPLAP

SMOOTH & ROUGHSAWN

AVAILABLE IN 14 STANDARD COLORS OR CUSTOM PPG PAINT COLORS



NuCedar Trim, Sheet & Moulding

STANDARD AND SPECIALTY TRIM AND SHEET IN VARIOUS SIZES

AVAILABLE IN UNPAINTED, OR PRE-FINISHED IN 16 STANDARD COLORS OR CUSTOM PPG PAINT COLORS









NuCedar Mills NuCedar Shingles

NuCedar Shingles accurately capture the natural beauty and charm of precisely tapered, resquared, and rebutted cedar shingles. With no two shingles produced exactly the same, craftsmen are able to create the quilt-like patterns once only possible with natural cedar.

Available in 14 traditional colors.

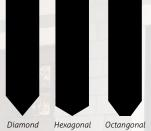








Fancy Cut Shingle Available in 5" widths only (18" length shown)





Diagonal LH Diagonal RH



Arrow



Halfcove

Square Shingle

Shingles	Exposure	Thickness	Width	Вох Qty
13"	5"	Tapered up to 1/2"	4", 5", 6", 7", 8"	1/4 Square
18"	7"	Tapered up to 1/2"	5", 6", 7", 8", 9"	1/4 Square

Fancy Cut Shingle

Shingles	Exposure	Thickness	Width	Вох Qty
13"	5"	Tapered up to 1/2"	5"	1/8 Square
18"	7"	Tapered up to 1/2"	5"	1/8 Square

^{*1} Square - 100 Sq Ft of coverage



4oz Dauber of Paint

Fishscale

Round

Touchup Paint 1 included with every 20 boxes (5 square)

ACCESSORIES



Matching Pint, Quart or Gallon of Paint

Fill & Flex Adhesive for Shingles/Trim 300 ML (10 Oz. Tube)



INSTALLATION

NuCedar RoughSawn Shingles™ are Manufactured from PVC making them resistant to the effects of salt air, weathering, and infestation. Our shingles outperform cedar in durability and color retention, and carry a 25-year transferable warranty.



Installs just like traditional cedar shingles. Use exterior grade ring shank (5D Stainless) or siding nails or at least 7/16" wide crown stainless steel staples.



Utilizes Standard Trim and Corners.



Alternate shingle courses on corners to create a "Boston Weave."

Timeless Beauty





NuCedar Mills NuCedar Vertical Siding

Whether used as an accent or as cladding on an entire home, NuCedar Mills' four vertical siding styles are designed to capture the historic character and rustic charm of architectural designs while offering an extended level of durability, low maintenance, and ease of installation. Available in 14 traditional color options.



T&G Channel Rustic (Shown in Cedar Color)

Dimension	Face Width	Channel Width	Length	Approx Pc / Sq
5/8" x 5-1/2"	4"	1"	16'	15
5/8" x 7-1/4"	5-3/4"	1"	16'	12

4 oz of Touchup Paint supplied with every 6 Squares. Other Lengths May be Available upon request.

Suggested Accessories: Starborn PRO-PLUG system is included with each Vertical Siding Order. Fill & Flex Adhesive, Standard or J-pocket trim and corners.



T&G Shiplap (Shown in Basket Beige Color)

Dimension	Face Width	Length	Approx Pc / Sq
5/8" x 5-1/2"	5"	16'	15
5/8" x 7-1/4"	6-3/4"	16'	12

4 oz of Touchup Paint supplied with every 6 Squares. Other Lengths May be Available upon request.

Suggested Accessories: Starborn PRO-PLUG system is included with each Vertical Siding Order. Fill & Flex Adhesive, Standard or J-pocket trim and corners.



Board & Batten (Shown in Svelte Sage Color)

Dimension	Length	Approx Pc / Sq	
5/8" x 9-1/4"	16'	9	
3/4" x 2"	16'	9	

4 oz of Touchup Paint supplied with every 6 Squares. Other Lengths May be Available upon request.

Suggested Accessories: Starborn PRO-PLUG system is included with each Vertical Siding Order. Fill & Flex Adhesive, Standard or J-pocket trim and corners.



PRINCIPLE DE LE CONTROL DE LE	BIRTHES .
FLUSH FIT	
1/8" GROOVE	
1/4" GROOVE	
1/2" GROOVE	

Modern Shiplap (Shown in Aleutian Blue Color)

Face Width	Groove Detail	Dimensions	Length	Approx PC/SQ	Face Width	Groove Detail	Dimensions	Length	Approx PC/SQ
	Flush	5/8" x 4-3/4"	16'	19		Flush		16'	10
4"	1/8"			19	8"	1/8"	5/8" x 8-3/4"		10
7	1/4"			18		1/4"			9
	1/2"			17		1/2"			9
	Flush			13		Flush	5/011 - 40 7//11	1.461	8
6"	1/8"	r/0" v 6 7//"	16'	13	10"	1/8"			8
0	1/4" 5/8" x 6-3/4"	10	12	10	1/4"	5/8" x 10-3/4"	16'	8	
	1/2"			12		1/2"			8

4 oz of Touchup Paint supplied with every 6 Squares. Other Lengths May be Available upon request.

Suggested Accessories: Starborn PRO-PLUG system is included with each Vertical Siding Order. Fill & Flex Adhesive, Standard or J-pocket trim and corners.

ACCESSORIES

PRO PLUG®-375 2" Screws & Plugs





Headcoate 1-5/8" Screws (tub & pail)

Tub (350 PC / 100 SQ FT) Pail (1050 PC / 300 SQ FT) Smart-Bit® Depth Setter



Matching Pint, Quart or Gallon of Paint

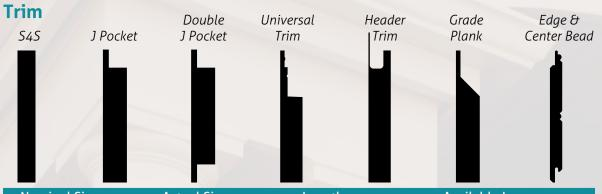
4oz Dauber Quart Pint Gallon Fill & Flex Adhesive for Shingles/Trim 300 ML (10 Oz. Tube)



Timeless Beauty



NuCedar Mills PVC Trim, Sheet, & Specialty Items



Nominal Size	Actual Size	Length	Available In							
S4S TRIMBOARD										
1" x 2"	3/4" x 1-1/2"	16' & 18'	Smooth / Woodgrain / Roughsawn							
1" x 3"	3/4" x 2-1/2"	16' & 18'	Smooth / Woodgrain / Roughsawn							
1" x 4"	3/4" x 3-1/2"	16' & 18'	Smooth / Woodgrain / Roughsawn							
1" x 5"	3/4" x 4-1/2"	16' & 18'	Smooth / Woodgrain / Roughsawn							
1" x 6"	3/4" x 5-1/2"	16' & 18'	Smooth / Woodgrain / Roughsawn							
1" x 8"	3/4" x 7-1/4"	16' & 18'	Smooth / Woodgrain / Roughsawn							
1" x 10"	3/4" x 9-1/4"	16' & 18'	Smooth / Woodgrain / Roughsawn							
1" x 12"	3/4" x 11-1/4"	16' & 18'	Smooth / Woodgrain / Roughsawn							
1" x 16"	3/4" x 15-1/4"	16' & 18'	Smooth / Woodgrain / Roughsawn							
5/4" x 4"	1" x 3-1/2"	16' & 18'	Smooth / Woodgrain / Roughsawn							
5/4" x 6"	1" x 5-1/2"	16' & 18'	Smooth / Woodgrain / Roughsawn							
5/4" x 8"	1" x 7-1/4"	16' & 18'	Smooth / Woodgrain / Roughsawn							
5/4" x 10"	1" x 9-1/4"	16' & 18'	Smooth / Woodgrain / Roughsawn							
5/4" x 12"	1" x 11-1/4"	16' & 18'	Smooth / Woodgrain / Roughsawn							
J-POCKET TRIM – WITH 3		POCKET TRIM – WITH 3/4	" x 3/4" DADO 2 SIDES UNIVERSAL TRIM							
5/4" x 4"	1" x 3-1/2"	18'	Smooth / Woodgrain / Roughsawn							
5/4" x 6"	1" x 5-1/2"	18'	Smooth / Woodgrain / Roughsawn							
5/4" x 8"	1" x 7-1/4"	18'	Smooth / Woodgrain / Roughsawn							
5/4" x 10"	1" x 9-1/4"	18'	Smooth / Woodgrain / Roughsawn							
5/4" x 12"	1" x 11-1/4"	18'	Smooth / Woodgrain / Roughsawn							
		HEADER TRIM								
5/4" x 4"	1" x 4"	18'	Smooth / Woodgrain / Roughsawn							
5/4" x 6"	1" x 5-1/2"	18'	Smooth / Woodgrain / Roughsawn							
		GRADE PLANK								
1" x 6"	3/4" x 5-1/2"	18'	Smooth / Woodgrain / Roughsawn							
1" x 8"	3/4" x 7-1/4"	18'	Smooth / Woodgrain / Roughsawn							
1" x 10"	3/4" x 9-1/4"	18'	Smooth / Woodgrain / Roughsawn							
5/4" x 6"	1" x 5-1/2"	18'	Smooth / Woodgrain / Roughsawn							
5/4" x 8"	1" x 7-1/4"	18'	Smooth / Woodgrain / Roughsawn							
5/4" x 10"	1" x 9-1/4"	18'	Smooth / Woodgrain / Roughsawn							
		E & CENTER BEAD								
1/2" x 6"	1/2" x 5-1/2"	16'	Smooth							
3/4" x 6"	3/4" x 5-1/2"	16'	Smooth							

Window Profiles	w/Flange	w/Flange		
Nominal Size	Actual Size	Length	Available In	
	WINDOW TRIM WA	/FLANGE J-TRIM W/FLANGE		
- 4 . 11				

Window Trim

	Nominal Size	ACIUAL 3126	Lengui	Available III
П		WINDOW TRIM V	W/FLANGE J-TRIM W/FL	ANGE
	5/4" x 4"	1" x 3.5"	18'	Smooth / Woodgrain / Roughsawn
	5/4" x 6"	1" x 5.5"	18'	Smooth / Woodgrain / Roughsawn
	5/4" x 8"	1" x 7.25"	18'	Smooth / Woodgrain / Roughsawn



NuCedar Mills PVC Trim, Sheet, & Specialty Items

Corners

Corner	Nominal Size	Actual Size	Length	Available In
Standard Corner	5/4" x 4"	1" x 3-1/2"	20'	Smooth / Woodgrain / Roughsawn
Standard Corner	5/4" x 6"	1" x 5-1/2"	20'	Smooth / Woodgrain / Roughsawn
J Corner	5/4" x 6"	1" x 5-1/2"	20'	Smooth / Woodgrain / Roughsawn
Universal Corner	5/4" x 6"	1" x 5-1/2"	20'	Smooth / Woodgrain / Roughsawn
Cape Cod Corner	5/4" x 6"	1" x 5-1/2"	20'	Smooth / Woodgrain / Roughsawn



3/4"

5"

ROUGH SAWN

PVC Sheet Stock

PVC SHEET STOCK							
THEVNESS	WIDTH	LENGTH				TEVTUDE	
THICKNESS	WIDTH	8'	10'	12'	18'	20'	TEXTURE
1/4"	4'	•					SMOOTH
3/8"	4'	•	•				SMOOTH
1/2"	4'	•	•	•	•		SMOOTH
5/8"	4'	•	•				SMOOTH
3/4"	4'	•	•	•	•		SMOOTH
1"	4'	•	•	•	•	•	SMOOTH

SOME ITEMS ARE AVAILABLE IN WOODGRAIN, PLEASE CALL FOR AVAILABILITY.

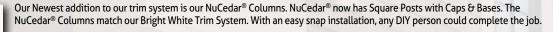
CAP

6-1/2" x 6-1/2"

5" Column Posts

PVC Trim and sheets can come unpainted and can be painted in the field per our instructions. But, to brighten up your trim without the paint labor, see our NuCedar Pre-Finished Timeless Colors. (Roughsawn texture not available unpainted)

PVC Columns



7" Column Posts

CAP

8-1/2" x 8-1/2"

5 Cotalilli 1 03C3				/ Cotainin osts			
Outside Dimensions	Inside Dimensions	Thickness	Lengths	Outside Dimensions	Inside Dimensions	Thickness	Lengths
5" x 5"	4" x 4"	1/2"	8' & 10'	7" x 7"	6" x 6"	1/2"	8' & 10'
Included with your order:				Included with your order:			
BASE				BASE			
6-1/2" x 6-1/2"		3/4"	7"	8-1/2" x 8-1/2"		3/4"	7"

NuCedar® PVC comes unpainted and can be painted in the field per our instructions. To brighten up your trim without the paint labor, see our NuCedar Pre-Finished Timeless Colors. NuCedar® PVC Columns come in Smooth texture, call for availability on Woodgrain and Roughsawn.

3/4"

5"

NuCedar Colors





PVC MOULDINGS

Whether used for interior or exterior of your home, you will not regret the beauty of your finished NuCedar® job. NuCedar® PVC mouldings can add those final touches in no time at all.

CROWNS

- WM53 Crown 9/16 x 2-3/4 x 16'
- WM49 Crown 9/16 x 3-5/8 x 16'
- WM47 Crown 11/16 x 4-5/8 x 16'
- WM45 Crown 11/16 x 5-1/4 x 16'

COVE & BED MOULDINGS

WM93 Scotia Cove 3/4 x 3/4 x 16'



WM75 Bed Mould 9/16 x 1-3/4 x 16'



RAKES & SOLID CROWNS



1-1/16 x 2 x 16'

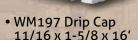


11/16 x 1-5/8 x 16'



• WM287 Rake Mould • WM210 Shingle Mould • WM210 Rams Crown 1-13/32 x 2-1/16 x 16'

DRIP CAP



PREFINISH IT GET YOUR PVC PAINTED

NuCedar offers PVC mouldings, trim boards and sheet goods prefinished in any PPG Paints color of your choosing. Avoid the hassle and time of painting on-site and get a consistent, high quality manufacturer finish with a 25 year warranty.





PVC MOULDINGS

BASE & ROUNDS



• WM164 Base Cap 11/16 x 1-1/8 x 16' • WM105 Quarter Round 3/4 x 3/4 x 16'

BRICK MOULDS



• WM180 Brick Mould 1-1/4 x 2 x 17'

SILLS



 WM330 Historic Sill 1-3/4 x 2-1/32 x 16'

BACKBAND



• WM068 Back Band 1-11/32 x 1-3/16 x 16'

Other mouldings are available upon request

COLOR RECOMMENDATIONS:

The following color recommendations have been carefully selected to match the most common siding and window manufacturer color palettes available in the market.



We can pre-finish many PPG Paint Colors of your choosing using PPG Color codes. There are some LRV restrictions.









© Copyright 2019 Jain America Holdings, Inc. ALL RIGHTS RESERVED. NuCedar Mills, NuCedar Classic Clapboard, NuCedar Classic Beaded Weatherboard, NuCedar and logo design are registered trademarks of Jain America Holdings, Inc. ALL RIGHTS RESERVED. U.S. PATENTS. ALL RIGHTS RESERVED.